

Tél Fax

Mail

Web

RS232

+33 (0)3 88 20 80 80 +33 (0)3 88 20 87 87

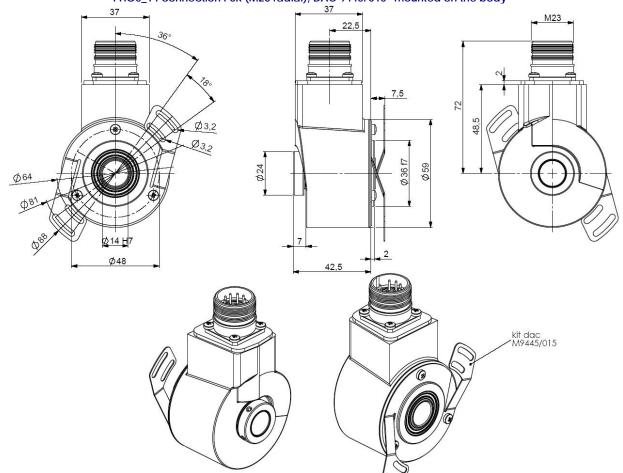
info@beisensors.com

www.beisensors.com

PROGRAMMABLE MULTITURN ABSOLUTE ENCODER, PHO5 SERIE

- Extra flat encoder, through shaft Ø 14 mm, reduction hubs available: 6, 8, 10, 12mm
- Robustness and excellent resistance to shocks / vibrations
- High performances in temperature -20°C to +85°C
- Isolated SSI interface, clock from 100 to 500 kHz
- Universal electronic circuits from 5 to 30Vdc
- Protection against short-circuits and inversion of polarity
- High resolutions available: 8192 (13 bits) per turn
- Turn counting up to 65 536 (16 bits)
- 2 inputs : DIRECTION and RAZ
- Type choice of the wished limit value : position, rotation speed, temperature
- Diagnostic functions: temperature, rotation speed, position, input/output level
- Programming of the encoder with a serial transmission RS232 directly with the serial PC connection: resolution, number of turn, output code, parity, SSI frame bit number, reset value, functions of the 2 outputs : (OUT 1 and OUT 2): limit switch, incremental channels

PHO5_14 connection P6R (M23 radial), DAC 9445/015* mounted on the body



* accessories to be ordered separately

	Cover : treated steel	Shock (EN60068-2-27)	\leq 500m.s ⁻² (during 6 ms)	
Material	Body: aluminium	Vibration (EN60068-2-6)	\leq 100m.s ⁻² (10 2 000 Hz)	
	Shaft : stainless steel	EMC	EN 61000-6-4, EN 61000-6-2	
Bearings	6 803 serie	Isolation	100V (1 min)	
Maximum loads	Axial : 20 N	Weight	0,480 kg	
	Radial : 50 N	Operating temperature	- 20 + 85 °C (encoder T°)	
Shaft inertia	$\leq 2, 2.10^{-6} kg.m^2$	Storage temperature	- 20 + 85 °C	
Torque	≤ 6.10 ⁻³ N.m	Protection(EN 60529)	IP 65	
Permissible max. speed	6 000 min ⁻¹	Torque (ring pressure screw)	nominal: 1.5N.m, break: 2.0N.m	
Continuous max. speed	6 000 min ⁻¹	Theoretical mechanical life	etime 10º turns (F _{axial} / F _{radial})	
Shaft seal	Viton	10 N / 25 N : 185	20 N / 50 N : 24	

Changes possible without further notice - Version 2.0



BEI Sensors SAS Espace Européen de l'Entreprise 9, rue de Copenhague B.P. 70044 Schiltiaheim F 67013 Strasbourg Cedex

Tél	:	+33 (0)3 88 20 80 80
Fax	1	+33 (0)3 88 20 87 87
Mail	1	info@beisensors.com
Web	1	www.beisensors.com

Tél



PROGRAMMABLE MULTITURN ABSOLUTE ENCODER, PHO5 SERIE

In order to optimize the installation times of SSI encoders, BEI IDEACOD has developed a friendly software, easy to use, with which it's possible to program your encoder under WINDOWS in only 2 minutes. With a simple connection to the serial connector of your PC, you can : - configure : the number of points per revolution, the number of turns, the code type, SSI frame bit number, the parity, reset value - read : type of selected encoder, the serial number of the encoder, the position of the encoder, the temperature, the speed of rotation, the

level of the input/output

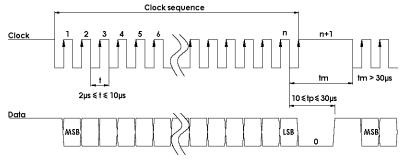
- save the chosen configuration, load saved configurations

- function of the outputs and limit value: position, speed of rotation, temperature, incremental channels 2048 ppr

ELECTRICAL CHARACTERISTIC

Input signal clock CLK	per opto-coupler	Power supply	5 – 30Vdc
Output signal DATA	line - driver RS422	Introduction	< 1 s
Clock frequency CLK	100kHz – 500kHz	Cons. without load	< 100mA (typically 60-70mA at 24Vdc)
Precision	± ½ LSB (13 bits)	Position refresh	< 200µs

SSI TRANSMISSION



Transmission	Transmission up to 400m* at 100kHz in function of the cable characteristics
Cable	High security of transmission by using shielded cable and twisted pairs

consult us for length > 100m

SSI CONNECTION

Туре	Vcc	Gnd	Clk+	Data+	RAZ	Data-	Clk-	DIR.	OUT1	OUT2	TXD Encoder RXD RS232	RXD Encoder TXD RS232
P6	1	2	3	4	5	6	7	9	10	11	8	12

The pinouts TXD and RXD are used for the encoder programming

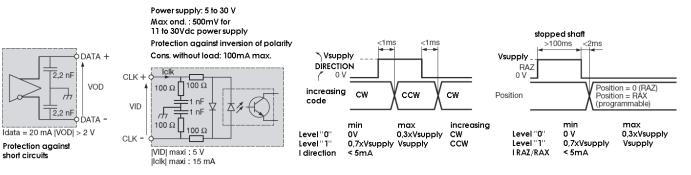
Connect the entry DIRECTION and RAZ to a potential (RAZ to the 0V if not used)

Data output RS422

Isolated Clk input

DIRECTION input

RAZ / RAX input



Output : - Max current: 20m A

- Level ''0'' max : 0.5V, Level ''1'' min : Vsupply-2,5V
- Limit switch time answer : < 400µs
- Incremental channels : 100kHz max

Programmation cable : PC RS232

- Supply : 230Vac / 12Vdc
- Cable SubD9 (serial PC) / M23 12 pins (encoder) Reference: PRO-020S001

ORDERING REFERENCE (Contact the factory for special versions, ex: special flanges, connections, electronics...)

	Shaft Ø	Supply	Output stage	Code	Resolution			Connection	Orientation
PHO5_	14 :14mm	P : 5 to 30Vdc	PX : SSI programmable Nota : without parity by default	G : Gray default	13 B12 D5				
					Resolution	Nb of turn	Nb data	P6: M23 12pins CW for SSI	R : radial
					13: 13 bits default	B12: 12 bits default	D5: 25 bits default	transmission	
PHO5_	14 //	Р	РХ	G //	13	B12	D5 //	P6	R

SOFTWARE / CONFIGURATION MANUAL: consult us

Encoder available in stock, manufacture setting: 8192pts/turn, 4096 turns (25bits) - Gray

Made in FRANCE

Datasheets provided by Sensata Technologies, Inc., its subsidiaries and/or affiliates ("Sensata") are solely intended to assist third parties ("Buyers") who are developing systems that incorporate Sensata products (also referred to herein as "components"). Buyer understands and agrees that Buyer remains responsible for using its independent analysis, valuation, and judgment in designing Buyer's systems and products. Sensata datasheets have been created using standard laboratory conditions and engineering practices. Sensata has not conducted any testing other than that specifically described in the published documentation for a particular datasheet. Sensata may make corrections, enhancements, improvements, and other changes to its datasheets or components without notice.

Buyers are authorized to use Sensata datasheets with the Sensata component(s) identified in each particular datasheet. HOWEVER, NO OTHER LICENSE, EXPRESS OR IMPLIED, BY ESTOPPEL OR OTHERWISE TO ANY OTHER SENSATA INTELLECTUAL PROPERTY RIGHT, AND NO LICENSE TO ANY THIRD PARTY TECHNOLOGY OR INTELLECTUAL PROPERTY RIGHT, IS GRANTED HEREIN. SENSATA DATASHEETS ARE PROVIDED "AS IS". SENSATA MAKES NO WARRANTIES OR REPRESENTATIONS WITH REGARD TO THE DATASHEETS OR USE OF THE DATASHEETS, EXPRESS, IMPLIED, OR STATUTORY, INCLUDING ACCURACY OR COMPLETENESS. SENSATA DISCLAIMS ANY WARRANTY OF TITLE AND ANY IMPLIED WARRANTIES OF MERCHANTABILITY, FITNESS FOR A PARTICULAR PURPOSE, QUIET ENJOYMENT, QUIET POSSESSION, AND NON-INFRINGEMENT OF ANY THIRD PARTY INTELLECTUAL PROPERTY RIGHTS WITH REGARD TO SENSATA DATASHEETS OR USE THEREOF.

All products are sold subject to Sensata's terms and conditions of sale supplied at www.sensata.com. SENSATA ASSUMES NO LIABILITY FOR APPLICATIONS ASSISTANCE OR THE DESIGN OF BUYERS' PRODUCTS. BUYER ACKNOWLEDGES AND AGREES THAT IT IS SOLELY RESPONSIBLE FOR COMPLIANCE WITH ALL LEGAL, REGULATORY, AND SAFETY-RELATED REQUIREMENTS CONCERNING ITS PRODUCTS, AND ANY USE OF SENSATA COMPONENTS IN ITS APPLICATIONS, NOTWITHSTANDING ANY APPLICATIONS-RELATED INFORMATION OR SUPPORT THAT MAY BE PROVIDED BY SENSATA.

Mailing Address: Sensata Technologies, Inc., 529 Pleasant Street, Attleboro, MA 02703, USA

CONTACT US

Regional head offices:

United States of America Sensata Technologies

Attleboro, MA

Phone: 508-236-3800 E-mail: support@sensata.com

Netherlands

Sensata Technologies Holland B.V. Hengelo

Phone: +31 74 357 8000 E-mail: support@sensata.com

China

Sensata Technologies China Co., Ltd. Shanghai **Phone:** +8621 2306 1500 **E-mail:** support@sensata.com

Copyright © 2023 Sensata Technologies, Inc.