

BEI Sensors SAS Espace Européen de l'Entreprise 9, rue de Copenhague B.P. 70044 Schiltigheim F 67013 Strasbourg Cedex

+33 (0)3 88 20 80 80 +33 (0)3 88 20 87 87 Tél Fax Mail info@beisensors.com www.beisensors.com Web

CANopen ABSOLUTE MULTI-TURN ENCODERS, PHO5 RANGE

PHO5, the new generation of CANopen absolute multi-turn encoders :

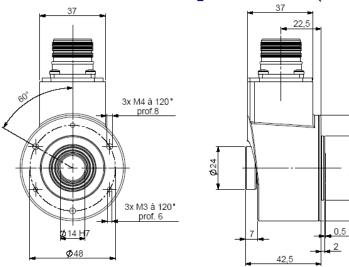
- 58mm encoder, extra-flat,
- Ø14mm through shaft version, reduction hubs available,
- Robustness and excellent resistance to shocks / vibrations,
- High protection level IP65,
- High performances in temperature -20°C to 85° (-30°C option),
- Universal power supply from 5 to 30 Vdc,
- High resolutions up to 8192 points per turn (213),
- Turns numerisation up to 65 536 (16 bits).

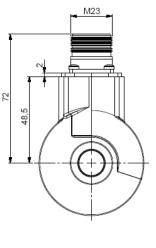




PHO5_14 connection BCR (M23 radial)

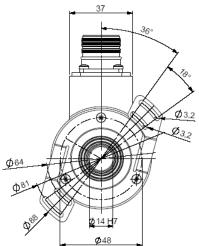
C

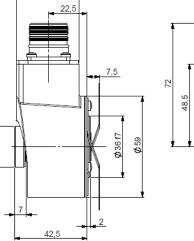




PHO5_14 connection BCR (M23 radial), DAC 9445/015* mounted on the body

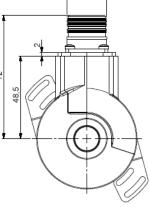
Ø24





Ø36 f7 62

6



M23

* accessory to be ordered separately

	Cover : steel	Shock (EN60068-2-27)	\leq 500m.s ⁻² (during 6 ms)		
Material	Body: aluminium	Vibration (EN60068-2-6)	\leq 100m.s ⁻² (10 2 000 Hz)		
	Shaft : stainless steel	EMC	EN 61000-6-4, EN 61000-6-2		
Bearings	6 803 serie	Isolation	500V (1 min)		
Maximal load	Axial : 20 N	Weight	0,480 kg		
Iviaximai loau	Radial : 50 N	Operating temperature	- 20 + 85 °C (encoder T°)		
Shaft inertia	$\leq 2,2.10^{-6} kg.m^2$	Storage temperature	- 20 + 85 °C		
Torque	≤ 6.10 ⁻³ N.m	Protection(EN 60529)	IP 65		
Permissible max. speed	6 000 min ⁻¹	Torque (ring pressure screw)	nominal: 1.5N.m, break: 2.0N.m		
Continuous max. speed	6 000 min ⁻¹	Theoretical mechanical lifetime 10 ⁹ turns (F _{axial} / F _{radial})			
Shaft seal	Viton	10 N / 25 N : 185	20 N / 50 N : 24		



BEI Sensors SAS Espace Européen de l'Entreprise 9, rue de Copenhague B.P. 70044 Schiltigheim F 67013 Strasbourg Cedex

+33 (0)3 88 20 80 80 Fax Mail Web +33 (0)3 88 20 87 87 info@beisensors.com www.beisensors.com

Tél

PHO5

CANopen ABSOLUTE MULTI-TURN ENCODERS, PHO5 RANGE



ELECTRICAL CHARACTERISTICS

Power supply	5 – 30Vdc
Introduction	< 1 s
Consumption (without load)	< 50mA (at 24Vdc)
Accuracy	± 1/2 LSB (13 bits)

Programmable parameters

Resolution: defines the resolution per revolution (0 to 8 192), Global resolution : total amount of codes for the encoder (2 to 536 870 912), Iransmission speed : programmable from 10kBaud (1000m) to 1 Mbaud (40 m) ; value per default: 20 Kbaud, Address: define the software address of the encoder on the bus (1 to 127, value by default: id = 1), Direction : define the direction of count of the encoder, RAX: defines the value of its preset position (non turning shaft), CAM: Low and High Limits.

Communication modes

3 modes are available to interrogate the encoder :

POLLING mode: (Response to a RTR message): The position value is only given upon request (SDO mode),

CYCLIC mode: the encoder transmits its position in an asynchronous manner. The frequency of the transmission is defined by the programmable cyclical timer register from 0 to 65 535 ms,

SYNCHRO mode: the encoder transmits its position on a synchronous demand by the master.

CANOPEN CONNECTION

1	2	3	4	5	6	7	8, 9, 11	10	12
Reserved	CAN LOW	CAN GND	Reserved	Reserved	Reserved	CAN HIGH	Reserved	0V	+ 5/30Vdc

Pinout 3 (CAN GND) and 10 (0V) are connected together (intern the encoder).

Nota : Refer to the bus standards for the maximal derivation length.

ORDERING CODE (Special versions upon request, for ex. special flanges/electronics/connections...)

	Shaft Ø	Power supply	Output stages	Code	Resolution	Nb of turns	Connection	Connection orientation
PHO5	14 : 14mm	P :	BB :	B:	13 :	B16 :	BC:	R :
	Reduction hubs available	5 to 30Vdc	CANopen	Binary	8192 points per turn (213)	65 536 turns (2 ¹⁶)	M23 12 pinouts clockwise	radial
PHO5 _	14 //	Р	BB	B //	13	B16 //	BC	R

Made in France

Datasheets provided by Sensata Technologies, Inc., its subsidiaries and/or affiliates ("Sensata") are solely intended to assist third parties ("Buyers") who are developing systems that incorporate Sensata products (also referred to herein as "components"). Buyer understands and agrees that Buyer remains responsible for using its independent analysis, valuation, and judgment in designing Buyer's systems and products. Sensata datasheets have been created using standard laboratory conditions and engineering practices. Sensata has not conducted any testing other than that specifically described in the published documentation for a particular datasheet. Sensata may make corrections, enhancements, improvements, and other changes to its datasheets or components without notice.

Buyers are authorized to use Sensata datasheets with the Sensata component(s) identified in each particular datasheet. HOWEVER, NO OTHER LICENSE, EXPRESS OR IMPLIED, BY ESTOPPEL OR OTHERWISE TO ANY OTHER SENSATA INTELLECTUAL PROPERTY RIGHT, AND NO LICENSE TO ANY THIRD PARTY TECHNOLOGY OR INTELLECTUAL PROPERTY RIGHT, IS GRANTED HEREIN. SENSATA DATASHEETS ARE PROVIDED "AS IS". SENSATA MAKES NO WARRANTIES OR REPRESENTATIONS WITH REGARD TO THE DATASHEETS OR USE OF THE DATASHEETS, EXPRESS, IMPLIED, OR STATUTORY, INCLUDING ACCURACY OR COMPLETENESS. SENSATA DISCLAIMS ANY WARRANTY OF TITLE AND ANY IMPLIED WARRANTIES OF MERCHANTABILITY, FITNESS FOR A PARTICULAR PURPOSE, QUIET ENJOYMENT, QUIET POSSESSION, AND NON-INFRINGEMENT OF ANY THIRD PARTY INTELLECTUAL PROPERTY RIGHTS WITH REGARD TO SENSATA DATASHEETS OR USE THEREOF.

All products are sold subject to Sensata's terms and conditions of sale supplied at www.sensata.com. SENSATA ASSUMES NO LIABILITY FOR APPLICATIONS ASSISTANCE OR THE DESIGN OF BUYERS' PRODUCTS. BUYER ACKNOWLEDGES AND AGREES THAT IT IS SOLELY RESPONSIBLE FOR COMPLIANCE WITH ALL LEGAL, REGULATORY, AND SAFETY-RELATED REQUIREMENTS CONCERNING ITS PRODUCTS, AND ANY USE OF SENSATA COMPONENTS IN ITS APPLICATIONS, NOTWITHSTANDING ANY APPLICATIONS-RELATED INFORMATION OR SUPPORT THAT MAY BE PROVIDED BY SENSATA.

Mailing Address: Sensata Technologies, Inc., 529 Pleasant Street, Attleboro, MA 02703, USA

CONTACT US

Regional head offices:

United States of America Sensata Technologies

Attleboro, MA

Phone: 508-236-3800 E-mail: support@sensata.com

Netherlands

Sensata Technologies Holland B.V. Hengelo

Phone: +31 74 357 8000 E-mail: support@sensata.com

China

Sensata Technologies China Co., Ltd. Shanghai **Phone:** +8621 2306 1500 **E-mail:** support@sensata.com

Copyright © 2023 Sensata Technologies, Inc.