

# | 116CP / 126CP SERIES

PRESSURE SENSOR

### Introduction

Utilizing Sensata's industry leading ceramic capacitive technology, the 116CP / 126CP is housed in a small and innovative plastic package ideal for boilers, pumps, and other light industrial applications.

The 116CP / 126CP is offered in a wide range of configurations including various pressure ports, electrical outputs and pressure ranges from 0-4 to 0-16 bar.



#### **Features**

- Multiple port & Connector options
- High accuracy: +/-1.5%V<sub>s</sub>
- Small & compact size
- 100% automated calibration
- REACH/RoHS/CE compliant
- Drinking water safe options available (126CP only)

### **Applications**

- Boilers
- Heat pumps
- Residential booster pumps
- Lawn & Pool pumps
- Circulator pumps
- Pump controllers
- Food & Beverage equipment



### Electrical

Supply Voltage	5VDC (ratiometric)					
Output Voltage	Commonly 0.5 to 3.5V or 0.5 to 4.5V (Others available under ordering options)					
Supply Current	8.0mA					
Output Current	5.0mA (max)					
Output Load	10kOhm pull down					
Output Response Time	<10ms					
Overvoltage Protection	±40V					
Reverse Voltage	-14V					
<b>Short Circuit Protection</b>	Up to 40V					
EMC	EMC Conforms to EN 61326-2-3 for sensors					
ESD	Conforms to IEC 61000-4-2 Level 3, 4kV contact / 8kV air					
Pressure Ranges	0-4 to 0-16bar (0-60 to 0-232 PSI)					

# Physical

5 45				
Proof Pressure	2xFS (1)			
Burst Pressure	3xFS <sup>(1)</sup>			
Random Vibration	DIN IEC 60068-2-27: 5G (2-2kHz)			
Mechanical Shock	DIN IEC 60068-2-6: 40G1/2 HL SINE			
Drop (any Axis)	1m			
Medium	Water*			

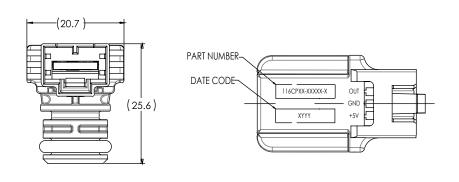
<sup>(1)</sup> FS (Pressure) = Pmax — Pmin

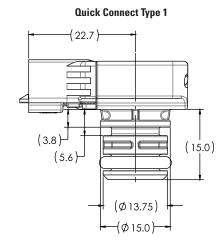
## Performance

Electrical Connection	RAST 2.5 (see ordering options)			
Pressure Connection	G3/8, G1/4, quick connect (see configurations below and ordering options)			
Pressure Reference	Sealed Gauge (1bar)			
Total Error Band Accuracy	d Accuracy +/-1.5%V <sub>s</sub> (typical) <sup>(2)</sup>			
Operating Temperature	2° to 90°C			
Storage Temperature	-40° to 115°C			

<sup>(2)</sup> Vs = Supply Voltage

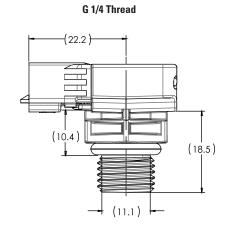


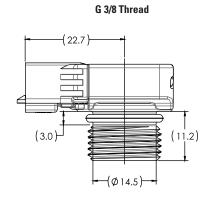




(4.5) (6.7) (\$\psi\) (\$\psi\)

Quick Connect Type 2 and Type 3



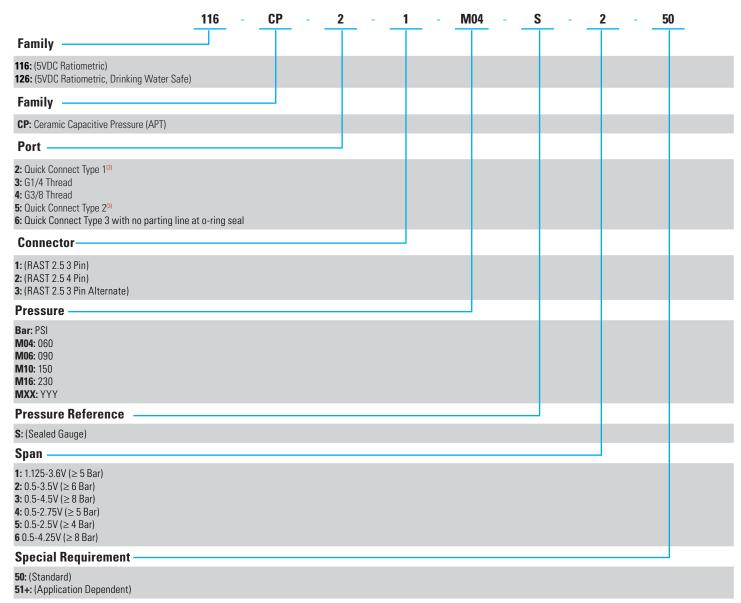


Page 2

<sup>\*</sup>Other Media available upon consultation with Sensata

#### Example: 116CP21-M04S2-50

5VDC ratiometric output, ceramic capacitive pressure sensing, quick connect type 1, RAST 2.5 3 position connector, 4 bar sealed gauge pressure, 0.5-3.5 voltage output, standard requirements



<sup>(3)</sup> Only available in 116CP



Item Number	Input Voltage	Port	Connector	Pressure	Span
116CP21-M04S3-50	5VDC Ratiometric	Quick Connect Type 1	RAST 2.5 3 Pin	4 Bar Gauge	0.5-4.5V
116CP21-M10S3-50	5VDC Ratiometric	Quick Connect Type 1	RAST 2.5 3 Pin	10 Bar Gauge	0.5-4.5V
116CP21-M16S3-50	5VDC Ratiometric	Quick Connect Type 1	RAST 2.5 3 Pin	16 Bar Gauge	0.5-4.5V
116CP31-M04S3-50	5VDC Ratiometric	G1/4 Thread	RAST 2.5 3 Pin	4 Bar Gauge	0.5-4.5V
116CP31-M10S3-50	5VDC Ratiometric	G1/4 Thread	RAST 2.5 3 Pin	10 Bar Gauge	0.5-4.5V
116CP31-M16S3-50	5VDC Ratiometric	G1/4 Thread	RAST 2.5 3 Pin	16 Bar Gauge	0.5-4.5V



## **AGENCY APPROVALS & CERTIFICATIONS**







Page 4

Sensata Technologies, Inc. ("Sensata") data sheets are solely intended to assist designers ("Buyers") who are developing systems that incorporate Sensata products (also referred to herein as "components"). Buyer understands and agrees that Buyer remains responsible for using its independent analysis, evaluation and judgment in designing Buyer's systems and products. Sensata data sheets have been created using standard laboratory conditions and engineering practices. Sensata has not conducted any testing other than that specifically described in the published documentation for a particular data sheet. Sensata may make corrections, enhancements, improvements and other changes to its data sheets or components without notice.

Buyers are authorized to use Sensata data sheets with the Sensata component(s) identified in each particular data sheet. HOWEVER, NO OTHER LICENSE, EXPRESS OR IMPLIED, BY ESTOPPEL OR OTHERWISE TO ANY OTHER SENSATA INTELLECTUAL PROPERTY RIGHT, AND NO LICENSE TO ANY THIRD PARTY TECHNOLOGY OR INTELLECTUAL PROPERTY RIGHT, IS GRANTED HEREIN. SENSATA DATA SHEETS ARE PROVIDED "AS IS". SENSATA MAKES NO WARRANTIES OR REPRESENTATIONS WITH REGARD TO THE DATA SHEETS OR USE OF THE DATA SHEETS, EXPRESS, IMPLIED OR STATUTORY, INCLUDING ACCURACY OR COMPLETENESS. SENSATA DISCLAIMS ANY WARRANTY OF TITLE AND ANY IMPLIED WARRANTIES OF MERCHANTABILITY, FITNESS FOR A PARTICULAR PURPOSE, QUIET ENJOYMENT, QUIET POSSESSION, AND NON-INFRINGEMENT OF ANY THIRD PARTY INTELLECTUAL PROPERTY RIGHTS WITH REGARD TO SENSATA DATA SHEETS OR USE THEREOF.

All products are sold subject to Sensata's terms and conditions of sale supplied at <a href="https://www.sensata.com">www.sensata.com</a> SENSATA ASSUMES NO LIABILITY FOR APPLICATIONS ASSISTANCE OR THE DESIGN OF BUYERS' PRODUCTS. BUYER ACKNOWLEDGES AND AGREES THAT IT IS SOLELY RESPONSIBLE FOR COMPLIANCE WITH ALL LEGAL, REGULATORY AND SAFETY-RELATED REQUIREMENTS CONCERNING ITS PRODUCTS, AND ANY USE OF SENSATA COMPONENTS IN ITS APPLICATIONS, NOTWITHSTANDING ANY APPLICATIONS-RELATED INFORMATION OR SUPPORT THAT MAY BE PROVIDED BY SENSATA.

Mailing Address: Sensata Technologies, Inc., 529 Pleasant Street, Attleboro, MA 02703, USA.

#### **CONTACT US**

#### Americas

+1 (800) 350 2727 sensors@sensata.com switches@sensata.com **Europe, Middle East & Africa** +359 (2) 809 1826

+359 (2) 809 1826 pressure-info.eu@sensata.com **Asia Pacific** 

sales.isasia@list.sensata.com China +86 (21) 2306 1500 Japan +81 (45) 277 7117 Korea +82 (31) 601 2004 India +91 (80) 67920890 Rest of Asia +886 (2) 27602006 ext 2808

Rev.10/05/2020